
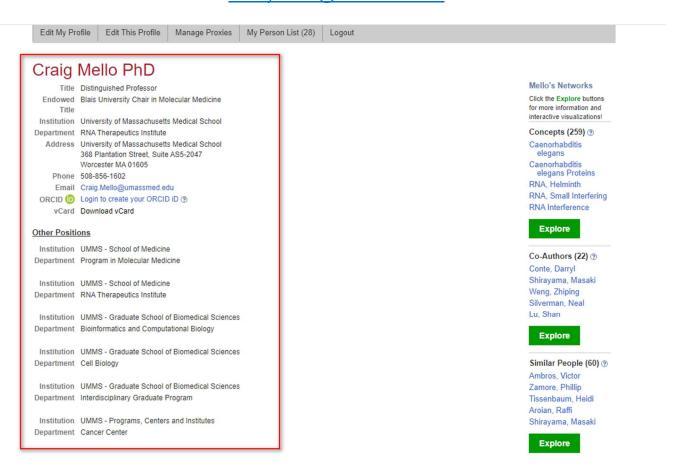
Profiles (Research Networking Software)

Anatomy of a Profile

1. At the top of each profile, you will see a **Login** link. Clicking this link will allow you to login and edit your profile or the profiles of others if you are a Proxy.



2. The top section of information with Title, Institution and other demographic information is not user editable and comes through a data feed. To have this data edited the Office of Faculty Affairs needs to be contacted at facultyaffairs@umassmed.edu.





Information Technology Last Updated: 11/4/21

3. Education and Training appears next, this data is also maintained by the Office of Faculty Affairs and is fed to profiles nightly. This cannot be user edited.

Biography

education and training

Brown University, Providence, RI, United States Harvard University, Cambridge, MA, United States BS Biochemistry

PHD Cellular/Developmental Biology

4. Scrolling further you'll come to your Overview, this section is edited / created by the user:

■ Overview

■ overview

Academic Background

Blais University Chair in Molecular Medicine

Dr. Craig C. Mello received his B.Sc. degree in Biochemistry from Brown University in 1982, and received his Ph.D. from Harvard University in 1990. From 1990 to 1994 he conducted postdoctoral research at the Fred Hutchinson Cancer Research Center in Seattle, WA. He has been a member of the University of Massachusetts Medical School faculty since 1995, and a Howard Hughes Medical Investigator since 2000. His pioneering research on RNAi, in collaboration with Dr. Andrew Fire, has been recognized with numerous awards culminating with the prestigious 2006 Nobel Prize in Physiology or Medicine.

RNA-mediated Gene Regulation

In much the same way that we use short search queries to navigate the World Wide Web, cells use short segments of genetic code to find and regulate matching information. The proteins that mediate these searches are highly conserved in plants and animals and are essential for viability and fertility. Craig Mello is investigating how these search mechanisms work and how organisms use them to regulate, share, and propagate genetic information.

For more information about Dr. Mello's research, please visit his Howard Hughes Medical Institute page at:

https://www.hhmi.org/research/rna-interference-and-development-c-elegans

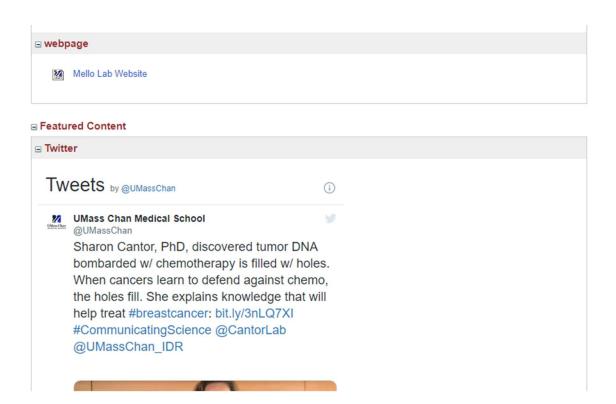


Other information below this section may include:

- a. Summary
- b. Awards and Honors
- c. Rotational Projects
- d. Post Docs
- e. webpage
- f. Lab URI
- g. Media Links
- 5. A Research section may appear next. This section will show grants and allows the addition of custom funding.
- 6. A Featured Content section can appear next which can include Featured Presentations, Featured Videos or Twitter:



Information Technology Last Updated: 11/4/21



7. The last section is "Bibliographic > selected publications." Publications are determined by the Profiles disambiguation engine but can be amended by the user. The following tabs are provided:

Bibliographic



Newest: The most recently published.

Oldest: The least recently published.

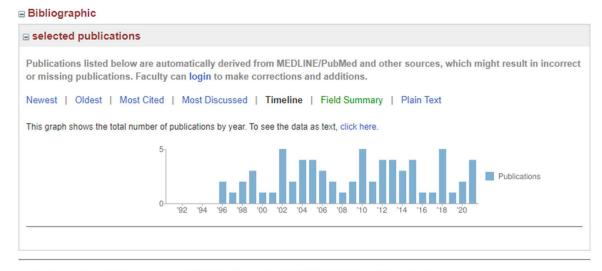
Most Citied: Publications most often cited.

Most Discussed: Publications with the most references from other monitored sourced (

Altmetric)

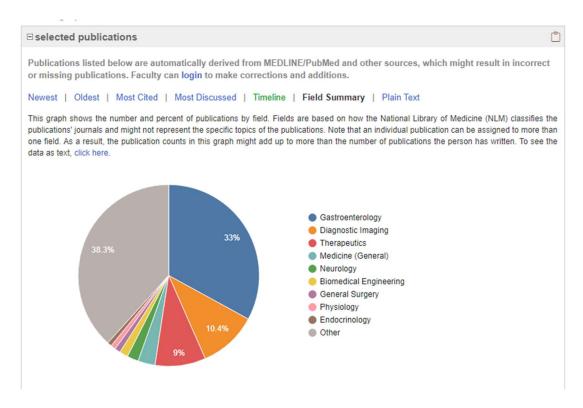


Timeline: Shows a chart of your publication totals by year:



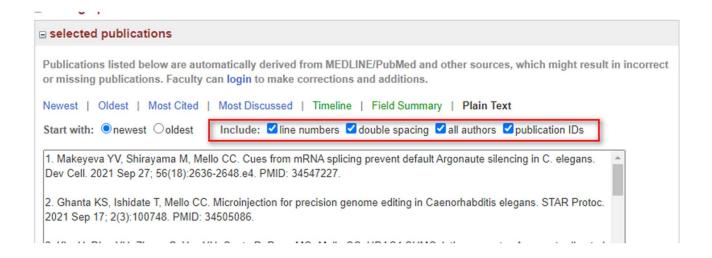
For assistance with using Profiles, please refer to the online tutorials or contact UMMS Help Desk or call 508-856-8643.

Field Summary: Shows a chart of the publications by field:



Plain Text: Shows publications in plain text format. You can select which fields to hide in the results with the checkboxes at the top:



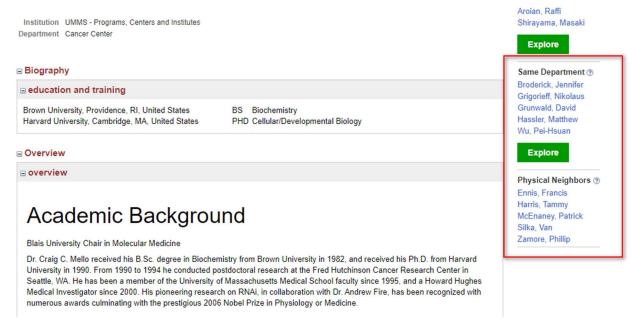


8. On the right nav passive networks are shown. These are built by the Profiles disambiguation engine and are not user editable. Each has an Explore option we will run through below.









Concepts: Associated with a researcher's publications.

Co-Authors: Researchers who have published publications with you.

Similar People: Researchers who have publications with the same keywords as you.

Same Department: Researchers in the same department as you. **Physical Neighbors:** Researchers at the same physical location.

Note: Not all your co-authors will be in this Passive Network, only those that are loaded into the UMMS Profiles.

9. **Concepts:** Clicking **Explore** under **Concepts** will bring you to a page where you can drill into details about Concepts derived from publications:



Mello's Networks Click the Explore buttons for more information and interactive visualizations! Concepts (286) ③ Caenorhabditis elegans Caenorhabditis elegans Proteins RNA, Small Interfering RNA, Helminth Germ Cells Explore

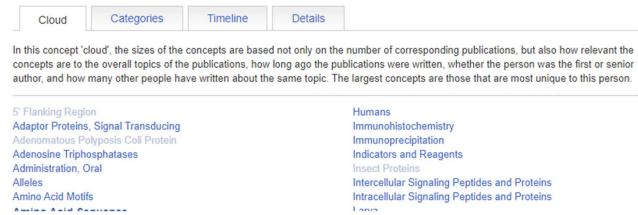








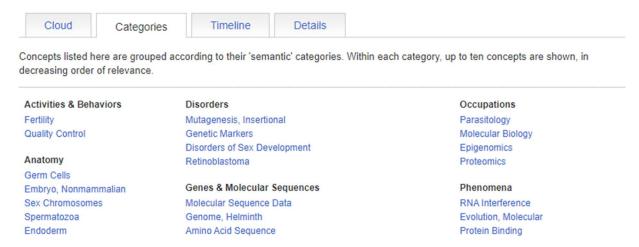
a. Cloud: The font size and boldness of a keyword indicates its prominence in your publications. The intensity is determined by the algorithms that consider several factors. For example, Profiles examines each publication date and gives a lower weight to the keywords associated with older publications. It is also at your order in the list of authors.



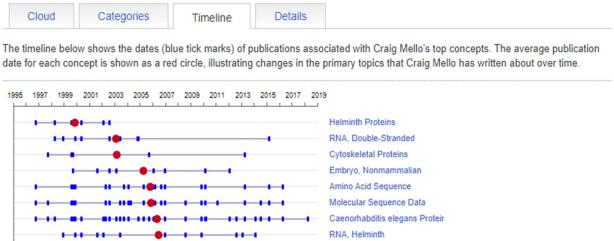


Information Technology
Last Updated: 11/4/21

Categories: Keywords listed here are grouped according to their semantic categories.
 Within each category, up to ten keywords are shown in decreasing order of relevance.



c. Timeline: The timeline shows the dates (blue tick marks) of publications associated with users' top concepts. The average publication date for each concept is shown as a red circle illustrating changes in the primary topics that this researcher has written about over time.



d. **Details:** Concepts are listed by decreasing relevance, which is based on many factors, including how many publications the person wrote about that topic, how long ago those publications were written, and how many publications other people have written on that same topic.





Concepts are listed by decreasing relevance which is based on many factors, including how many publications the person wrote about that topic, how long ago those publications were written, and how many publications other people have written on that same topic.

Name	Number of Publications	Most Recent Publication	Publications by All Authors	Concept Score	Why?
Caenorhabditis elegans	49	2018	380	10.330	Why?
Caenorhabditis elegans Proteins	38	2018	249	8.710	Why?
RNA, Helminth	13	2013	47	4.350	Why?
RNA, Small Interfering	18	2018	567	4.140	Why?

10. Co-Authors: Clicking Explore under Co-Authors will let you drill into co-authors details:

Co-Authors (22) ②

Conte, Darryl Shirayama, Masaki Weng, Zhiping Silverman, Neal

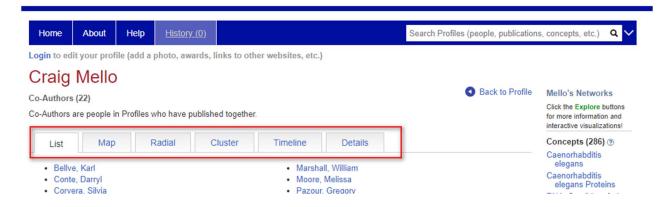


Lu, Shan











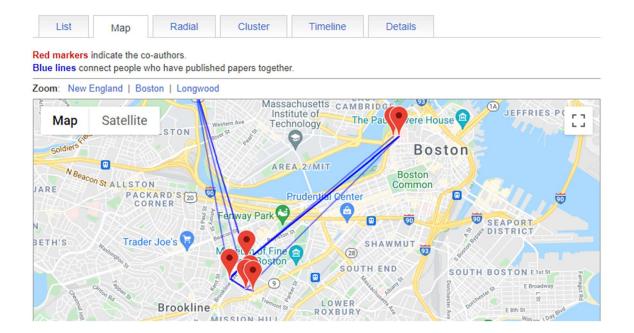
a. **List:** Shows co-authors in a list, you can click on any of these to open their profiles.

Co-Authors (22)

Co-Authors are people in Profiles who have published together.



b. **Map:** Indicates co-authors geographic relationship:

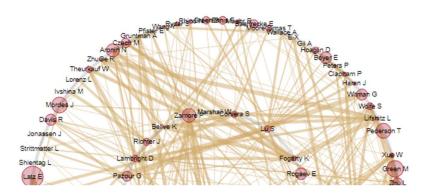




c. Radial: Radial view of the author and co-author relationships:



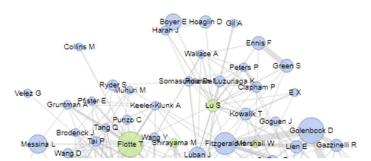
This radial graph shows the co-authors (inner ring) and top co-authors of co-authors (outer ring) of Craig Mello. The size of the red circle around an author's name is proportional to the number of publications that he or she has. The thickness of a line connecting two authors' names is proportional to the number of publications that they share. Options for customizing this network view are listed below the graph.



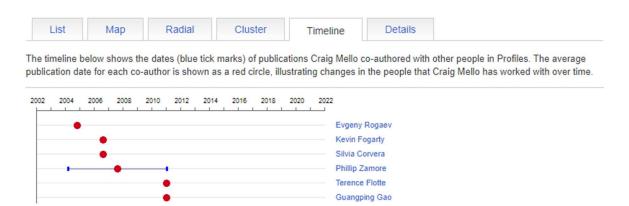
d. **Cluster:** Cluster shows a visual of how many publications each other has and how many they have in common in cluster view:



This cluster graph shows the co-authors (green circles) and top co-authors of co-authors (blue circles) of Craig Mello (red circle). The size of a circle is proportional to the number of publications that author has. The thickness of a line connecting two authors' names is proportional to the number of publications that they share. Options for customizing this network view are listed below the graph.



e. **Timeline:** Shows the timeline of publications of the Profile and their co-authors:



f. **Details:** Co-Authors listed by decreasing relevance which is based on the number of co-publications and the years in which they were written.



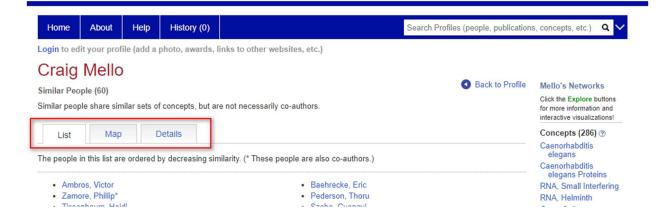
11. **Similar People:** Clicking **Explore** under **Similar People** will let you drill into similar people details:









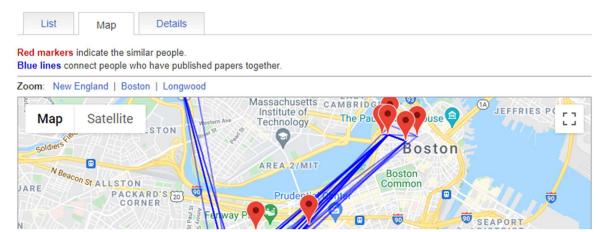




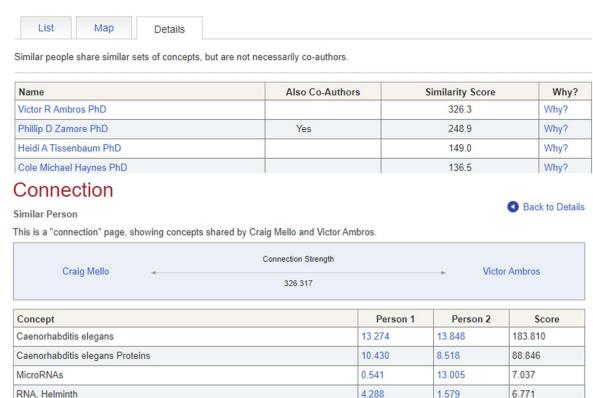
a. List: Shows similar people in a list, you can click on any of these to open their profiles.



b. Map: Shows how co-authors are related geographically and how they are connected:



c. Details: Shows the similarities between similar people and the scores. There is also a why? link that will bring you to a Connection page which shows why the connections were made:



3 2/13

1 991

6 456



Argonauta Protaine

12. **Same Department:** Clicking **Explore** under **Same Department** will show a list of other people in the same department as the profile you are viewing:









